ASUS Mobile Dock

IN SEARCH OF INCREDIBLE

User Guide



E9030 First Edition / April 2014



E9030_AD03_Mobile_Dock_UG.indd 1

2014/4/10 11:39:16

Airplane precautions

Contact your airline provider to learn about related inflight services that can be used and restrictions that must be followed when using your ASUS Tablet in-flight.

IMPORTANT! You can send your ASUS Mobile Dock through x-ray machines (used on items placed on conveyor belts), but do not expose them from magnetic detectors and wands.

Safety precautions

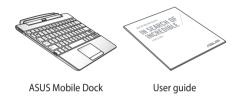
This ASUS Mobile Dock should only be used in environments with ambient temperatures between 0° C (32° F) and 35° C (95° F).

Long time exposure to extremely high or low temperature may quickly deplete and shorten the battery life. To ensure the battery's optimal performance, ensure that it is exposed within the recommended environment temperature.





Package contents



NOTE: If any of the items is damaged or missing, contact your retailer.

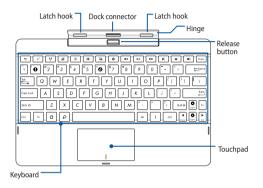
(



ASUS Mobile Dock

Your ASUS Mobile Dock

Top view



Left view



Using your ASUS Mobile Dock Docking your ASUS Tablet



To dock your ASUS Tablet:

- A Put the ASUS Mobile Dock on a flat and stable surface.
- Align the ASUS Tablet with the ASUS Mobile Dock.

NOTE: Use the triangle mark of the ASUS Tablet and ASUS Mobile Dock's release button to align both devices.

 Firmly insert the ASUS Tablet into the hinge. Ensure that the latch hooks are fully inserted to the hinge holes of your ASUS Tablet.

ASUS Mobile Dock


IMPORTANT! Always pick up the entire assembly from the bottom when your ASUS Tablet is attached to the ASUS Mobile Dock.

Special keys

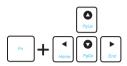
The special keys on your ASUS Mobile Dock have standalone functions and some must be used with the function key <Fn>.

NOTE: The placement of the special keys on the Mobile Dock may vary with country or region, but their functions remain the same.

- Seturns to the previous page.
- ^{z*} Activates sleep mode.
- Toggles the internal wireless LAN ON or OFF.
- ☑ Toggles the touchpad ON or OFF.
- Decreases the display brightness.
- Increases the display brightness.
- Captures the screen image.



ASUS Mobile Dock



Press <Fn> and the arrow keys to scroll up and down or scroll to the start and end of a document or web page.

Using the Touchpad

Finger slide



Slide your finger across the touchpad to move the pointer.

Tap/Double tap



Single tap to select an item. Double tap to launch an item.

8



Drag and drop



Select an item then press and hold the left-click button. Using your other finger, slide down the touchpad to drag and drop the item to a new location.

Two-finger scroll (up/down)



Slide two fingers to scroll up or down.

Two-finger scroll (left/right)



Slide two fingers to scroll left or right.

Two-finger tap and hold



Use two fingers to hold a selected item.

ASUS Mobile Dock

Undocking your ASUS Tablet





- A Put the entire assembly on a flat and stable surface.
- Press the release button on the ASUS Mobile Dock to release the ASUS Tablet.
- Lift the ASUS Tablet to detach it from the ASUS Mobile Dock.

 $\mbox{NOTE:}$ The input voltage of your ASUS Mobile Dock is DC 3.75 V, 0.8 A.



Appendices

Federal Communications Commission Statement

This device complies with FCC Rules Part 15. Operation is subject to the following two conditions:

- This device may not cause harmful interference.
- This device must accept any interference received, including interference that may cause undesired operation.

This equipment has been tested and found to comply with the limits for a class B digital device, pursuant to Part 15 of the Federal Communications Commission (FCC) rules. These limits are designed to provide reasonable protection against harmful interference in a residential installation. This equipment generates, uses, and can radiate radio frequency energy and, if not installed and used in accordance with the instructions, may cause harmful interference to radio communications. However, there is no guarantee that interference will not occur in a particular installation. If this equipment causes harmful interference to radio or television reception, which can be determined by turning the equipment off and on, the user is encouraged to try to correct the interference by doing one or more of the following measures:

- Reorient or relocate the receiving antenna.
- Increase the separation between the equipment and receiver.
- Connect the equipment into an outlet on a circuit different from that to which the receiver is connected.

ASUS Mobile Dock



 Consult the dealer or an experienced radio/TV technician for help.

Changes or modifications not expressly approved by the party responsible for compliance could void the user's authority to operate the equipment.

The antenna(s) used for this transmitter must not be colocated or operating in conjunction with any other antenna or transmitter.

IC Warning Statement

The device could automatically discontinue transmission in case of absence of information to transmit, or operational failure. Note that this is not intended to prohibit transmission of control or signaling information or the use of repetitive codes where required by the technology.

The device for the band 5150-5250 MHz is only for indoor usage to reduce potential for harmful interference to co-channel mobile satellite systems; the maximum antenna gain permitted (for device in the bands 5250-5350 MHz and 5470-5725 MHz) to comply with the EIRP limit; and the maximum antenna gain permitted (for devices in the band 5275-5850 MHz) to comply with the EIRP limits specified for point-to-point and non point-to-point operation as appropriate, as stated in section A9.2(3). In addition, high-power radars are allocated as primary users (meaning they have priority) of the band 5250-5350 MHz and this radar could cause interference and/or damage to LE-LAN devices.

ASUS Mobile Dock



EC Declaration of Conformity

This product is compliant with the regulations of the R&TTE Directive 1999/5/EC. The Declaration of Conformity can be downloaded from http://support.asus.com.

Limitation of Liability

Circumstances may arise where because of a default on ASUS' part or other liability, you are entitled to recover damages from ASUS. In each such instance, regardless of the basis on which you are entitled to claim damages from ASUS, ASUS is liable for no more than damages for bodily injury (including death) and damage to real property and tangible personal property; or any other actual and direct damages resulted from omission or failure of performing legal duties under this Warranty Statement, up to the listed contract price of each product.

ASUS will only be responsible for or indemnify you for loss, damages or claims based in contract, tort or infringement under this Warranty Statement.

This limit also applies to ASUS' suppliers and its reseller. It is the maximum for which ASUS, its suppliers, and your reseller are collectively responsible.

UNDER NO CIRCUMSTANCES IS ASUS LIABLE FOR ANY OF THE FOLLOWING: (1) THIRD-PARTY CLAIMS AGAINST YOU FOR DAMAGES; (2) LOSS OF, OR DAMAGE TO, YOUR RECORDS OR DATA; OR (3) SPECIAL, INCIDENTAL, OR INDIRECT DAMAGES OR FOR ANY ECONOMIC CONSEQUENTIAL DAMAGES (INCLUDING LOST PROFITS OR SAVINGS), EVEN IF ASUS, ITS SUPPLIERS OR YOUR RESELLER IS INFORMED OF THEIR POSSIBILITY.

ASUS Mobile Dock



CE Mark Warning

CE marking for devices without wireless LAN/ Bluetooth

The shipped version of this device complies with the requirements of the EEC directives 2004/108/EC "Electromagnetic compatibility" and 2006/95/EC "Low voltage directive".

Power Safety Requirement

Products with electrical current ratings up to 6A and weighing more than 3Kg must use approved power cords greater than or equal to: H05VV-F, 3G, 0.75mm² or H05VV-F, 2G, 0.75mm².

For use with UL Listed I.T.E., ASUS Tablets series only.

ASUS Recycling/Takeback Services

ASUS recycling and takeback programs come from our commitment to the highest standards for protecting our environment. We believe in providing solutions for you to be able to responsibly recycle our products, batteries, other components as well as the packaging materials. Please go to http://csr.asus.com/english/Takeback.htm for detailed recycling information in different regions.

ASUS Mobile Dock



Coating notice

IMPORTANT! To provide electrical insulation and maintain electrical safety, a coating is applied to insulate the device except on the areas where the I/O ports are located.

Green ASUS notice

ASUS is devoted to creating environment-friendly products and packaging to safeguard consumers' health while minimizing the impact on the environment. The reduction of the number of the manual pages complies with the reduction of carbon emission.

For the detailed user manual and related information, refer to the user manual included in the ASUS Tablet or visit the ASUS Support Site at http://support.asus.com/.

Regional notice for Singapore

Complies with IDA Standards DB103778 This ASUS product complies with IDA Standards.

India RoHS

This product complies with the "India E-waste (Management and Handling) Rule 2011" and prohibits use of lead, mercury, hexavalent chromium, polybrominated biphenyls (PBBs) and polybrominated diphenyl ethers (PBDEs) in concentrations exceeding 0.1% by weight in homogenous materials and 0.01% by weight in homogenous materials for cadmium, except for the exemptions listed in Schedule-II of the Rule.

ASUS Mobile Dock



Proper disposal



Risk of explosion if battery is replaced by an incorrect type. Dispose of used batteries according to the instructions.



DO NOT throw the battery in municipal waste. The symbol of the crossed out wheeled bin indicates that the battery should not be placed in municipal waste.



DO NOT throw the ASUS Mobile Dock in municipal waste. This product has been designed to enable proper reuse of parts and recycling. The symbol of the crossed out wheeled bin indicates that the product (electrical, electronic equipment and mercury-containing button cell battery) should not be placed in municipal waste. Check local regulations for disposal of electronic products.



DO NOT throw the ASUS Mobile Dock in fire. DO NOT short circuit the contacts. DO NOT disassemble the ASUS Mobile Dock.

16



Copyright Information

No part of this manual, including the products and software described in it, may be reproduced, transmitted, transcribed, stored in a retrieval system, or translate into any language in any form or by any means, except documentation kept by the purchaser for backup purposes, without the express written permission of ASUSTEK COMPUTER INC. ("ASUS").

ASUS and ASUS Tablet logo are trademarks of ASUSTek Computer Inc.

Information in this document is subject to change without notice.

Copyright © 2014 ASUSTEK COMPUTER INC. All Rights Reserved.

Model name: AD03

Manufacturer	ASUSTek COMPUTER INC.
Manufacturer	ASUSTER CONIPUTER INC.
Address, City	4F, No. 150, LI-TE RD., PEITOU, TAIPEI 112, TAIWAN
Country	TAIWAN
Authorized Representative in Europe	ASUS COMPUTER GmbH
Address, City	HARKORT STR. 21-23, 40880 RATINGEN
Country	GERMANY

ASUS Mobile Dock



EC Declar	ration of Conformity IN SEARCH OF INCREDIBLE
We, the undersigned,	
Manufacturer:	ASUSTeK COMPUTER INC.
Address:	4F, No. 150, LI-TE Rd., PEITOU, TAIPEI 112, TAIWAN
Authorized representative in Europe:	ASUS COMPUTER GmbH
Address, City:	HARKORT STR. 21-23, 40880 RATINGEN
Country:	GERMANY
leclare the following apparatus:	
Product name :	Mobile Dock
Model name :	AD03
onform with the essential requirements o	f the following directives:
2004/108/EC-EMC Directive	
EN 55022:2010+AC:2011	区N 55024:2010 区N 61000-3-3:2008
EN 61000-3-2:2006+A2:2009 EN 55013:2001+A1:2003+A2:2006	⊠ EN 61000-3-3:2008 □ EN 55020:2007+A11:2011
11999/5/EC-R&TTE Directive	
EN 300 328 V1.7.1(2006-10)	EN 301 489-1 V1.9.2(2011-09)
EN 300 440-1 V1.6.1(2010-08) EN 300 440-2 V1.4.1(2010-08)	☐ EN 301 489-3 V1.4.1(2002-08) ☐ EN 301 489-4 V1.4.1(2009-05)
EN 301 511 V9.0.2(2003-03)	□ EN 301 489-4 V1.4.1(2009-05) □ EN 301 489-7 V1.3.1(2005-11)
EN 301 908-1 V5.2.1(2011-05)	■ EN 301 489-9 V1.4.1(2007-11)
☐ EN 301 908-2 V5.2.1(2011-07) ☐ EN 301 893 V1.6.1(2011-11)	☐ EN 301 489-17 V2.2.1(2012-09) ☐ EN 301 489-24 V1.5.1(2010-09)
EN 302 544-2 V1.1.1(2009-01)	☐ EN 302 326-2 V1.2.2(2007-06)
☐ EN 302 623 V1.1.1(2009-01) ☐ EN 50360:2001	☐ EN 302 326-3 V1.3.1(2007-09) ☐ EN 301 357-2 V1.4.1(2008-11)
☐ EN 62479:2010	☐ EN 302 291-1 V1.1.1(2005-07)
☐ EN 50385:2002 ☐ EN 62311:2008	☐ EN 302 291-2 V1.1.1(2005-07)
32006/95/EC-LVD Directive	
▼ EN 60950-1 / A12-2011	☐ EN 60065:2002 / A12:2011
	□ EN 60060.2002 / A12.2011
2009/125/EC-ErP Directive	_
Regulation (EC) No. 1275/2008	☐ Regulation (EC) No. 278/2009
Regulation (EC) No. 642/2009	Regulation (EC) No. 617/2013
2011/65/EU-RoHS Directive	Ver. 140331
CE marking	
	T E
	C
`	(EC conformity marking)
	Position : CEO
	Name: Jerry Shen
	Name . Jeny Sneft
	fly
Declaration Date: 16/04/2014	
fear to begin affixing CE marking:	2014 Signature :
	orgination .

ASUS Mobile Dock





